2017

# Handloom Weavers MUDRA Portal

**User Manual** 

Centralized Online Claim Disbursement System - COCD





### **USER MANUAL**



#### **Introduction**

Ministry of Textiles, Govt. of India has desired for online disbursement of Margin money, interest subsidy and CGTSME fees to various banks and beneficiaries, through PNB. Member Banks will access the web portal through internet provided by PNB.

This document includes the detail user requirement and understanding of the handling and navigation of Claim disbursements to respective banks and beneficiaries.

Software will include total automation of the Claim disbursements, which are presently handled manually.

Member Banks can access the Web portal through internet.

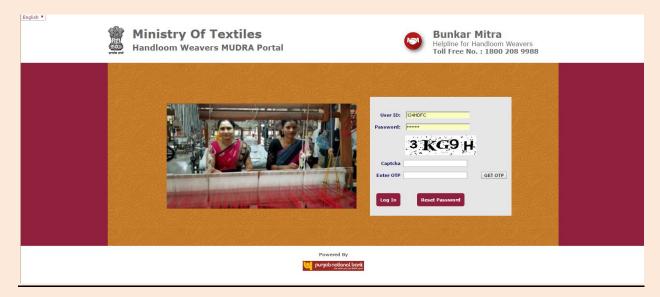
#### **Roles and responsibility of the Entity:**

S no	Entity	Roles and Responsibilities
1.	PNB admin user	Creation of different bank Admin users, generation of
		Reports for all participants' banks.
2.	Bank admin user	Creation of their Maker, checker, Claim authorizer
		users, generation of Reports for their bank.
3.	Regional office Maker	Claim entry for Margin money, CGTMSE claim, interest
	User	subvention.
4.	Regional office	Verifying the Claim entry for Margin money, CGTMSE
	Checker User	claim, interest subvention entered by Maker.
5.	Regional office Claim	Authorizing the Claim entry for Margin money,
	Authorizer User	CGTMSE claim, interest subvention entered by Maker
		for approval of final disbursement/payment to
		beneficiaries and banks. Sole responsibility will be with
		the Banks who are entering the claim.



#### **Login Page**

URL: <a href="https://www.mypnb.in/COCD/login.aspx">https://www.mypnb.in/COCD/login.aspx</a>



After user has entered his login id, he needs to click on Get OPT button. OTP will be sent to user's registered mobile no.

On clicking Reset password the new password will be sent to user's registered email id.

On successful login for the first time, System will force the user to change their default password.





#### **Bank Admin – Create Regional Office**

Bank Admin will create Regional office for their own Bank.

Regional Office ID: Regional office ID can contain alphabets or digits.

Regional Office Name: Regional Office name can have a maximum length of 80.

\*\* It should be noted that Regional office ID and Regional Office name should be unique for one's own bank.



#### Bank Admin – Create Users

After creating Regional Office Bank Admin will create Maker, Checker and Claim Authorizer of one's own bank.

<u>Checker and Claim Authorizer of a bank should have the same Regional Office ID and Regional Office</u>

Name as that of Maker in order to approve any claims.

User id should be unique for a user and can contain only digits (Minimum Length: 1 Maximum Length: 8)

User name can have a maximum length of 80

Mobile no should be unique for all users.OTP will be sent to it.

Make sure users email id is correct.

Login ID creation process

Login ID= User id + Bank ID

E.g.: 349017 + PUNB

Bank ID will get automatically append to user id. No need to add it manually.

On successful user creation Login Id along with password will be sent to user's registered email Id.

On first login user will be prompted to change his password.

#### **Ministry of Textiles**



#### **Bank Admin – Update Users**

Bank Admin can update user's email id and mobile no

#### **Bank Admin – Account Master**

Bank Admin needs to add CGTMSE and Interest Subsidy account details.

Margin money subsidy will be credited to beneficiary account and CGTMSE and Interest subsidy will be credited to Bank CGTMSE and Interest subsidy account no.

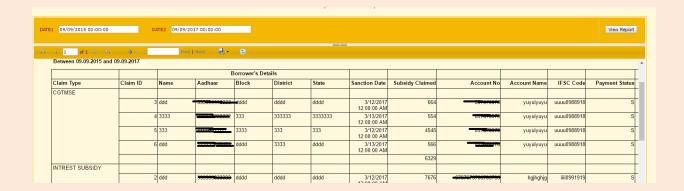
Only one CGTMSE and Interest subsidy account allowed for each bank.



#### **Bank Admin - Reports**

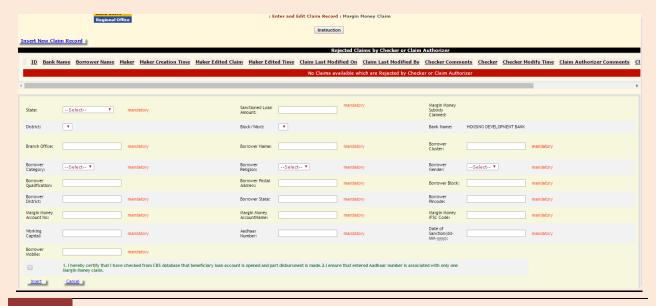
- Bank wise summary
- District wise
- Religion wise
- Category wise
- > State wise
- Block wise





#### Maker - Insert and Edit or Delete Margin Money claim

- Subsidy will be calculated at backend. Checker and Claim Authorizer of a Bank must have the same RegionId (Solid), Region Name (Sol name) as that of a Maker to get claims approved.
- Aadhaar number should be unique for each Margin Money Claim.
- Borrower Office name should be correct. It will be used for applying CGTMSE and Interest Subsidy
- Margin Money subsidy: 20% of sanctioned loan amount, Max subsidy allowed: Rs 10,000
- SMS will be sent to Borrower Mobile no once transaction generated.
- Maker can only Edit or Insert any claim.
- Grid displays all rejected claims.





#### Maker - Insert or Edit or Delete CGTMSE Claim

- Only those Margin Money claims will be visible which are successfully authorized.
- Enter correct year for which you want to apply CGTMSE.
- For a Margin Money, CGTMSE can be applied three times
- Suppose a Margin Money claim is authorized in 2017, CGTMSE can be applied for 2017, 2018, 2019.
- ONE CANNOT APPLY CGTMSE FOR A YEAR WHICH IS YET TO COME.
- Enter correct Subsidy amount for the selected Margin Money Claims.
- Checker and Claim Authorizer of a Bank must have the same RegionId (Solid), Region Name (Sol name) as that of a Maker to get claims approved.



#### Maker - Insert or Edit or Delete Interest subsidy claim.

- Only those Margin Money claims will be visible which are successfully authorized.
- Enter correct year and quarter for which you want to apply Interest Subsidy.
- For a Margin Money, Interest Subsidy can be applied three times
- Suppose a Margin Money claim is authorized in 2017, Interest Subsidy can be applied for 2017, 2018, 2019.
- ONE CANNOT APPLY INTREST SUBSIDY FOR A PARTICULAR QUATER IN A YEAR WHICH IS YET TO COME.
- Enter correct Subsidy amount for the selected Margin Money Claims.
- Checker and Claim Authorizer of a Bank must have the same RegionId (Solid), Region Name (Sol name) as that of a Maker to get claims approved.





#### Checker – Verify Margin Money, CGTMSE and Interest Subsidy claim.

- Checker and Claim Authorizer of a Bank must have the same RegionId (Solid), Region Name (Sol name) as that of a Maker to get claims approved.
- Checker on accepting a claim will move to the queue of claim authorizer and on rejecting it will move to Maker.



## <u>Claim Authorizer – Authorize Margin Money, CGTMSE and Interest Subsidy claim.</u>

- Checker and Claim Authorizer of a Bank must have the same RegionId (Solid), Region Name (Sol name) as that of a Maker to get claims approved.
- Claim on rejecting it will move to Maker. On accepting claim it cannot be revert back and will payment process will be initiated via NACH.

#### **Ministry of Textiles**

